

\$200

free

come to our LOLLIPOP SHOP!

printables

LOLLIPOP SHOP DRAMATIC PLAY

What you'll need

- This Lollipop Shop free printable
- Recycled cereal boxes (or other card)
- Scissors, pencils/markers, adhesive tape
- Toy cash register or small box for handling money
- Recycled glass jars for displaying lollipops
- Play dough
- Craft sticks
- Play dough lollipop 'decorations' such as sequins, small buttons, stars etc. I used cupcake decoration toppings.
- Preparing our lollipop shop

Using the coloured printables

Print off the coloured lollipops and glue each sheet to old cereal boxes or other card to stiffen them (or print them straight onto card in the first place). Cut them out and tape each one to a craft stick.

Using the black and white printables

Do the same as above, but provide coloured pencils, crayons or markers for colouring in.

What else do I need to do?

Print off the money onto coloured copy paper, using a different colour for the \$1 and \$2 notes. Cut them into individual notes, there are 10 on each page.

Print off the 'Hop to the Shop' and 'Come to our Lollipop Shop' printables to use for advertising and shop promotion!

How do we play at our Lollipop Shop?

Dramatic play is all about kids coming up with their own ways to play, they'll think of more than we ever could!

Here are some ideas:

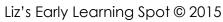
- Pretending to buy and sell: what should they charge? Are they parents buying for their kids?
- Decorating the shop: making it look more beautiful, adding price tags, making signs like 'how to eat a lollipop.'
- Taking inventory: how much is their stock worth? Have they sold out of certain colours or types?
- Creating a 'making a lollipop' shop, where the buyers are provided with materials for making their own lollipops... either paper ones or play dough ones.
- Going on the road: Loading up with lollipops and leaving the shop to sell them outside. How can they convince people to buy their lollipops?
- Made to order: someone wants you to create an extra special lollipop for their teacher.
- Advertising their shop: using the poster and brochure to go out and encourage people into their shop.


I hope your kids love this activity and wish you happy teaching and learning!







Liz's Early Learning Spot © 2015

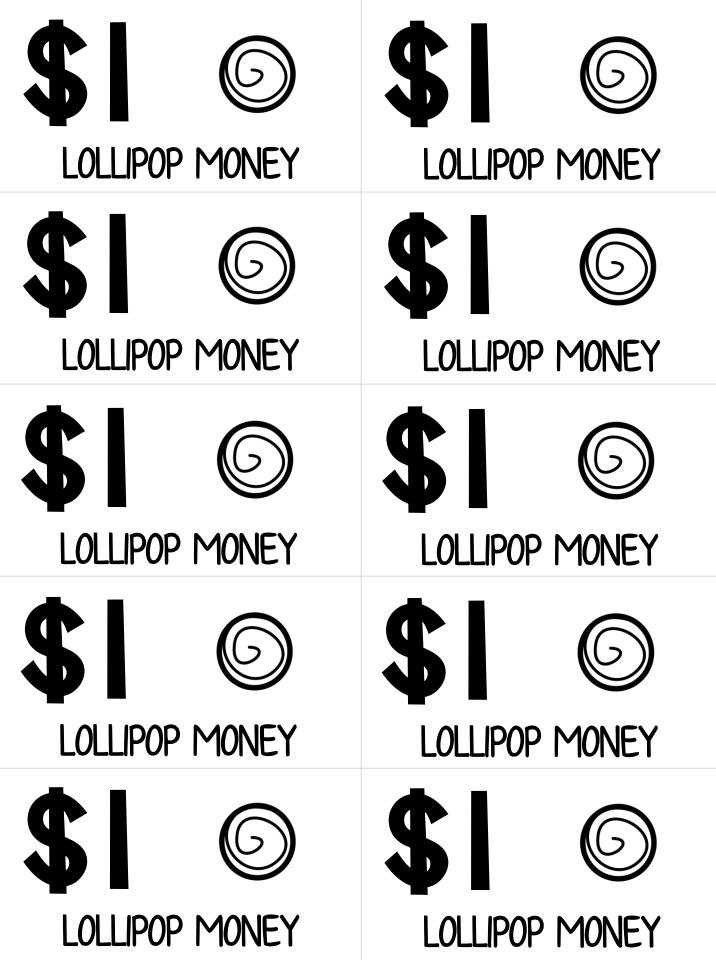









Liz's Early Learning Spot © 2015












Come to our DLLTPOP SHOP



Liz's Early Learning Spot © 2015

THANK YOU!

I hope your children love playing in their lollipop shop! If you have any questions or concerns regarding this printable please contact me at <u>lizsearlylearningspot@gmail.com</u>

> For many more teaching ideas and freebies visit my blog Liz's Early Learning Spot <u>http://www.lizs-early-learning-spot.com</u>



© 2015 Elizabeth Hah. All rights reserved. Purchase of this unit entitles the purchaser the right to reproduce the pages in limited quantities for classroom use only. Duplication for an entire school, an entire school system or commercial purposes is strictly forbidden without written permission from the publisher. Elizabeth Hah, lizsearlylearningspot@gmail.com

Elizabeth Hah © 2014 from Liz's Early Learning Spot

Copying **any** part of this product and placing it on the Internet in any form (even a personal/classroom website) is strictly forbidden and is a violation of the Digital Millennium Copyright Act (DMCA). These items can be picked up in a google search and then shared worldwide for free.

Elizabeth Hah @ Liz's Early Learning Spot